INDUSTRIAL DUTY

SERIES HS35R

Dynapar[™] brand

Heavy Duty Hollowshaft Encoder

Key Features

- Phased Array Sensor for Reliable Signal Output
- Rugged Design Withstands up to 400g Shock and 20g Vibration
- Unbreakable Code Disc up to 5000PPR
- Heavy Duty Design Rated for IP67
- Customizable Mounting Options including Torque Arm with Optional Grounding Strap



SPECIFICATIONS

STANDARD OPERATING CHARACTERISTICS

Code: Incremental

Resolution: to 5000 PPR (pulses/revolution) See Ordering Information

Format: Two channel quadrature (AB) with optional Index (Z), and complementary outputs Phase Sense: A leads B for CW shaft rotation view-

ing the shaft clamp end of the encoder Quadrature Phasing:

For resolutions 200 to 300PPR and 1200PPR and above: $90^{\circ} \pm 30^{\circ}$ electrical; all other resolutions: $90^{\circ} \pm 15^{\circ}$

Symmetry:

For resolutions 200-300PPR and above1024PPR:180° ±25° electrical; all other resolutions: 180° ±18° **Waveforms:** Squarewave with rise and fall times

less than 1 microsecond into a load capacitance of 1000 pf

Input Power: 5-26VDC, 5-15VDC. 80 mA max., not including output loads. Outputs: ET7272, ET7273, 4469, High-Power-Line-Driver

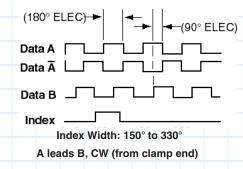
Frequency Response: 125 kHz (data & index) Noise Immunity: Tested to EN61326-1 EMC Termination: MS Connector; M12 Connector; cable exit w/seal. See Ordering Information

Mating Connector:

ELECTRICAL

6 pin MS, style MS3106A-14S-6S (MCN-N4) 7 pin MS, style MS3106A-16S-1S (MCN-N5) 10 pin MS, style MS3106A-18-1S (MCN-N6) 10 pin Bayonet, MS3116-F12-10S (607545-0001) Cable w/ 5 pin M12 connector, p/n 112859-xxx Cable w/ 8 pin M12 connector, p/n 112860-xxx

DATA AND INDEX Not all complements shown A shown for reference



(Reverse Phasing, A leads B for CCW also available: See Code 7 in Ordering Information)

MECHANICAL

Shaft Material: 6061-T6 Aluminum Bore Diameter: 6mm to 28mm, 1/4" to 1-1/8", electrically isolated

Mating Shaft Length: 1.25", Minimum, 1.60", Recommended

Shaft Speed: 6000 RPM, Maximum (Enclosure Rating is IP64 at speed over 5000 RPM) Starting torque: 8.0 in-oz. maximum (at 25°C) Running torque: 5.0 in-oz. maximum (at ambient) Bearings: ABEC 1 Housing and cover: Powder Coated Aluminum Disc material: Plastic

Weight: 1.76lb (28 Oz) Typical

ENVIRONMENTAL

Standard Operating Temperature: -40 to +85°C (0 to +70°C with 4469 line driver, see "Ordering Information"). At shaft speed above 3000 RPM, derate 10°C per 1000 RPM

Extended Temperature Range: -40 to +100°C (See ordering information) Storage temperature: -40 to +100°C Shock: 400g, 6mSec Vibration: 5 to 3000 Hz, 20g

Humidity: 100% Enclosure Rating: IP67 (IP64 at shaft speed above 5000 RPM)

Note: "MS" type mating connectors and prebuilt cables are rated NEMA 12. "M12" Cable assemblies are rated IP67



SERIES HS35R

Ordering Information

To order, complete the model number with code numbers from the table below:

Code 1: Model	Code 2: PPR	Code 3: Bore Size	Code 4: Fixing	Code 5: Output Format	Code 6: Termination	Code 7: Options			
HS35R									
Ordering Information									
HS35R Heavy-Duty Hollowshaft Encoder		0 6mm 1 1/4" 2 5/16" 3 8mm 4 3/8" 5 10mm 6 12mm 7 1/2" 8 5/8" 9 15mm A 16mm C 19mm D 3/4" E 20mm F 7/8" G 24mm H 1" J 1-1/8" M 14mm N 18mm P 25mm R 28mm Not Electrically Isolated K 1-1/4"	 0 None 1 4.5" C-face tether 2 8.5" C-face tether 3 Slotted tether (to fit standard AC motor fan cover) Not available when Code 5 is D,E,F,G, Q, R 4 Same as 1 w/cover 5 Same as 1 w/cover C Same as A with 56C cover (Single Only) Available when Code 5 is D,E,F,G, Q, R 6 Same as 1 w/dual cover 7 Same as 3 w/dual cover 8 Same as 2 w/ 180 C-face cover (single or dual output) A Rod tether B Rod tether with ground strap. D Same as B with 56C cover (Single Output) 	 0 ABZ, 5-26VDC push-pull 1 ABZ, 5-26VDC O/C 2 ABZ, 5-26VDC O/C w2.2kOhm H Same as "0" with Extended temp range J Same as "1" with Extended temp range K Same as "2" with Extended temp range K Same as "2" with Extended temp range Not available when Code 6 is H 4 Differential AB only, 5-26VDC, 5-26VDC out (7272) 5 Differential AB only, 5-26VDC in, 5VDC out (7272) A Differential AB only, 5-26VDC in, 5VDC out (4469) C Differential AB only, 5-15VDC in, 5-15VDC out (4469) L Same as "4" with Extended temp range M Same as "5" with Extended temp range Not available when Code 6 is 0, 1, 5, 6, or H 6 Differential ABZ, 5-26VDC in, 5VDC out (7272) 7 Differential ABZ, 5-26VDC in, 5-000 cut (7272) 7 Differential ABZ, 5-26VDC in, 5-000 cut (7272) 8 Differential ABZ, 5-15VDC in, 5-15VDC out (4469) 9 Differential ABZ, 5-15VDC in, 5-15VDC out (4469) 9 Dual isolated outputs, same as "6" E Dual isolated outputs, same as "7" F Dual isolated outputs, same as "8" G Dual isolated outputs, same as "9" N Same as "6" with Extended temp range P Same as "7" with Extended temp range P Same as "0" with Extended temp range R Same as "1" with Extended temp range R Same as "1" with Extended temp range R Same as "2" with Extended temp range W ABZ, 10-24VDC Line Driver for cable runs up to 500 ft/120m using the Dynapar cable assemblies listed below 	 0 6 pin 1 7 pin 2 10 pin 3 12 pin 4 10 pin bayonet 5 6 pin+mating 6 7 pin+mating 7 10 pin+mating 8 12 pin+mating 9 10pin bayonet+mating 9 10pin bayonet+mating A 0.5m (18") cable C 1m (36") cable D 2m (72") cable E 3m (120") cable F 0.3m (13") cable with 10-pin bulkhead connector and mate G 0.3m (13") cable H 5 pin M12 J 8 pin M12 	Blank No Option 01 Reverse Phasing (A leads B, CCW) Available when Code 5 is 0-2, 6 and 7 and when Code 6 is 0-2 or 5-7 PS LED Output			

10 foot Cable Assemblies with MS Connector

108594-0010 6 Pin MS, Cable Assy. For Use with Single Ended Outputs 108595-0010 7 Pin MS, Cable Assy. For Use with Single Ended Outputs 108596-0010 7 Pin MS, Cable Assy. For Use with Differential Line Driver w/o Index Outputs 112123-0010 6 Pin MS, Cable Assy. For Use with Differential Line Driver w/o Index Outputs 1400635-0010 10 Pin MS, Cable Assy. For Use with Differential Line Driver with Index Outputs 114448-0010 10 Bayonet, Cable Assy. For Use with Differential Line Driver with Index Outputs 109209-0010 NEMA4 10 pin MS, Cable Assy. For Use with Differential Lne Driver with Index Outputs 10 foot Cable Assemblies with M23 Connector 108615-0010 12 M23, Cable Assy. For Use with Differential Line Driver with Index Outputs, CCW 15 foot Cable Assemblies with M12 Connector 112859-0015 5 Pin M12, Cable Assy. For Use with Single Ended Outputs 112860-0015 8 Pin M12, Cable Assy. For Use with Single Ended Outputs 112860-0015 8 Pin M12, Cable Assy. For Use with Differential Line Driver Outputs

Mating Connectors (no cable)

MCN-N4 6 pin, style MS3106A-14S-6	S
MCN-N5 7 pin, style MS3106A-16S-13	S
MCN-N6 10 pin, style MS3106A-18-13	S
607545-0001 10 pin bayonet, style MS311	6-F12-10S

Accessory Kits:

Accessory Kita	a.
114573-0001	Tether Kit, 4.5" C-face single point with 3/8" bolt
114574-0001	Tether Kit, Slotted with T-bolts for standard
	AC motor fan covers
114575-0001	Tether Kit, 8.5" C-face single point with 1/2" bolt
114591-0001	Cover Kit, 56C face
114592-0001	Cover Kit, fan cover
114593-0001	Dual Cover Kit, 56C face
114928-0001	Dual Cover Kit, 180C-face
114594-0001	Dual Cover Kit, fan cover
116233-0001	Rod Tether only
116233-0002	Rod Tether + 56C face cover (single)
116233-0004	Rod Tether + grounding strap
116233-0005	Rod Tether + grounding strap +56C face
	cover (single)

SERIES HS35R



ELECTRICAL CONNECTIONS

6, 7 & 10 Pin MS Connectors and Cables - Code 6 = 0 to 9, A to G

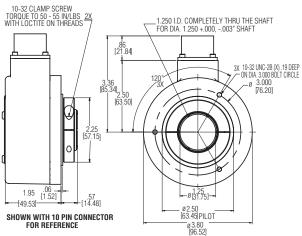
Connector & mate/accessory cable assembly pin numbers and wire color information is provided here for reference. Models with direct cable exit carry the same color coding as shown for each output configuration.

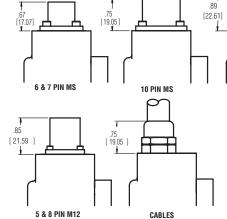
Encoder	Cable #108594-* 6 Pin Single Ended		Cable #112123-* 6 Pin Dif Line Drv w/o ld x			Cable #108596-* 7 Pin Dif Line Drv w/o ld x		Cable #108595-* 7 Pin (If Used)		Cable # 1400635- or 109209- (NEMA4)10 Pin Dif Line Drv w/ldx (If Used)		Cable #108615-* 12 Pin CCW (If Used)		Cable # 114448- 10Pin Bayonet	
Function	Pin	Wire Color	Pin	Wire Color	Pin	Wire Color	Pin	Wire Color	Pin	Wire Color	Pin	Wire Color	Pin	Wire Color	
Sig. A	Ε	BRN	Ε	BRN	А	BRN	A	BRN	Α	BRN	5	BRN	Α	BRN	
Sig. B	D	ORN	D	ORN	В	ORN	В	ORN	В	ORN	8	ORN	В	ORN	
Sig. Z	С	YEL	—	—	—	—	С	YEL	С	YEL	3	YEL	С	YEL	
Power +V	В	RED	В	RED	D	RED	D	RED	D	RED	12	RED	D	RED	
N/C	F	—	—	—	—	—	E	—	Ε	_	7	-	E	_	
Com	А	BLK	Α	BLK	F	BLK	F	BLK	F	BLK	10	BLK	F	BLK	
Case	_	_	—	—	G	GRN	G	GRN	G	GRN	9	_	G	GRN	
Sig. Ā	_	_	С	BRN/WHT	С	BRN/WHT	—	—	Н	BRN/WHT	6	BRN/WHT	Н	BRN/WH	
Sig. B	_	—	F	ORN/WHT	Ε	ORN/WHT	—	—		ORN/WHT	1	ORN/WHT	J	ORN/WH	
Sig. Z	_	_	—	_	—	_	—	—	J	YEL/WHT	4	YEL/WHT	K	YEL/WH1	
OV Sense	—	—	—	—	—	—	—	—	—	_	2	BLK/WHT	_	_	
5V Sense	_	_	—	_	—	_	—	_	_	_	11	GRN	_	_	

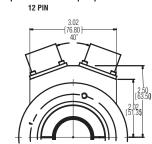
* 1) Note: Standard cable length is 10 feet but may be ordered in any length in 5 foot increment. For example, -0020 is a 20 foot cable.
 2) "MS" type mating connectors and prebuilt cables are rated NEMA 12. "M12" Cable assemblies are rated IP67
 3) For watertight applications, use NEMA4 10 pin cable & connector 109209-XXXX.

‡ Only with cable option A thru G.

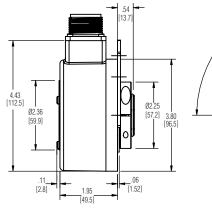
DIMENSIONS [mm]

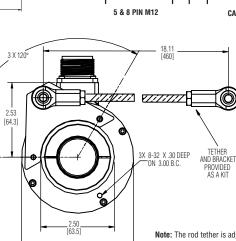






10-32 CLAMP SCREWS TORQUE TO 25–35 IN/LBS





3.80 [96.5]

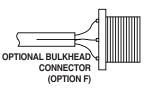
Note: The rod tether is adjustable from 452-572mm center-to-center without cutting and can be shortened via cutting to a minimum of 61mm.

.03_ [.76]

5 & 8 Pin M12 Accessory Cables when Code 6 = H or J Connector pin numbers and cable assembly wire color information is provided here for reference.

is provided here for reference.								
Encoder Function		e # 112859- Single Ended		e # 112860- Single Ended	Cable # 112860- 8Pin Differential			
	Pin Wire Color		Pin	Pin Wire Color		Wire Color		
Sig.A	4	BLK	1	BRN	1	BRN		
Sig.B	2	WHT	4	ORG	4	ORG		
†Sig.Z	5	GRY	6	YEL	6	YEL		
Power +V	1	BRN	2	RED	2	RED		
Com	3	BLU	7	BLK	7	BLK		
Sig. A	-	-	-	_	3	BRN/WHT		
Sig. B	-	-	-	-	5	ORG/WHT		
†Sig. Z	†Sig. Z _		-	-	8	YEL/WHT		

† Index not provided on all models. See ordering information Cable Configuration: PVC jacket, 105 °C rated, overall foil shield; 24 AWG conductors, minimum

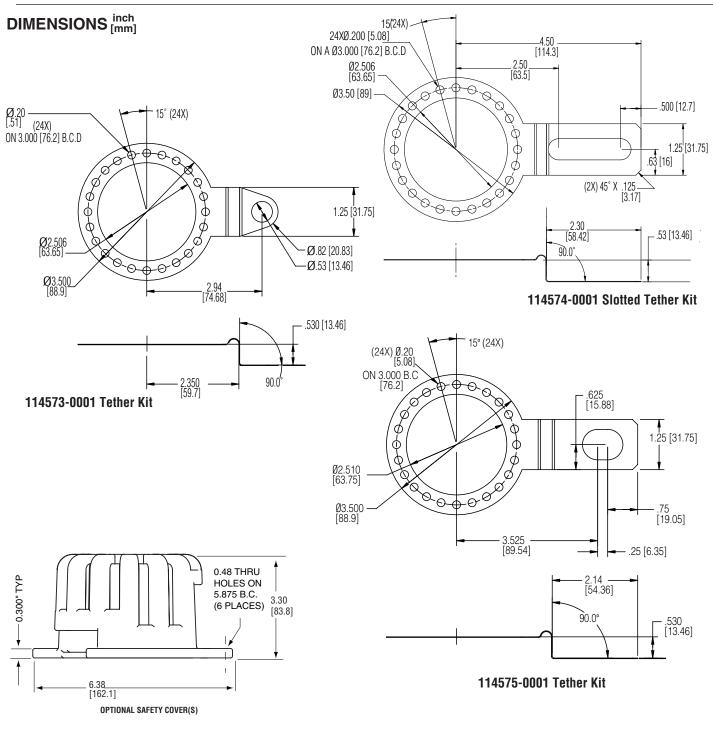




INDUSTRIAL DUTY

Dynapar[™] brand

SERIES HS35R



Worldwide Brands: NorthStar™ • Acuro™ • Dynapar™ • Hengstler™ • Harowe™ XII/ **INNOVATION - CUSTOMIZATION - DELIVERY** WWW.DYNAPAR.COM

Customer Service: Tel.: +1.800.873.8731 Fax: +1.847.662.4150 custserv@dynapar.com Headquarters: 1675 Delany Road • Gurnee, IL 60031-1282 • USA

Technical Support

Tel.: +1.800.234.8731 Fax: +1.847.662.4150 northstar.techsupport@dynapar.com

European Sales Representitive

Hengstler GmbH Uhlandstrasse 49, 78554 Aldingen Germany www.hengstler.com

Dynapar™ brand is a trademark of DYNAPAR. All rights reserved. Specifications subject to change without notice. Document No. 702761-0002, Rev. X ©2015 Dynapar